

# Manifold plate type ULRA 6

WK 450 499

Size 6

31,5 MPa

04. 2000r.

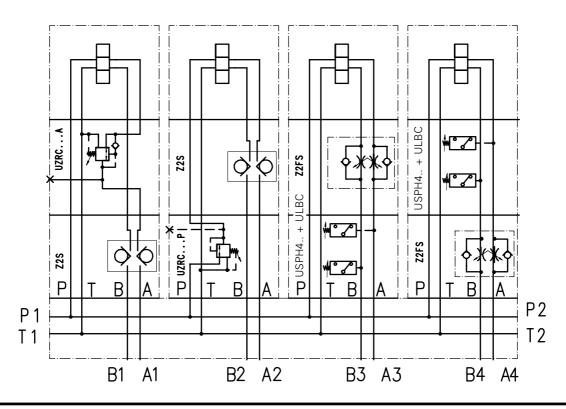
#### **DESCRIPTION**

Manifold plates type ULRA make assembly of control blocks for hydraulic systems possible, where common supply ( P ) and drain ( T ) lines can be fitted. The equipment listed below, manufactured by FEH "PONAR-WADOWICE" S.A., may be used as control system components installed on the board:

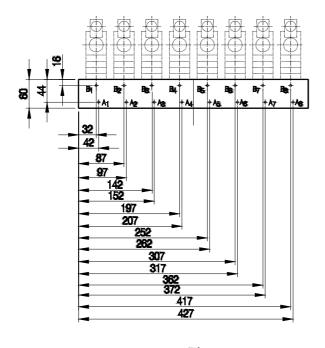


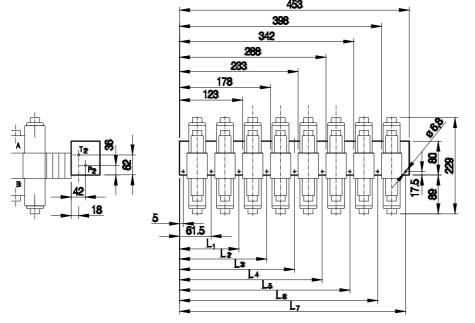
directional control valves, solenoid operated	WE 6 to WK 450 550
directional control valves, hygraulic operated	WH 6 to WK 450 394
directional control valves, hand lever operated	WMM 6 to WK 450 358
directional control valves, rotary knob operated	WMD 6 to WK 450 356
pressure reducing valves	UZRC 6 to WK 493 061
sequence valves	UZKC 6 to WK 393 060
check valves	WZZC 6 to WK 450 355
double check valves	Z2S 6 to WK 450 360
double throttle/check valves	Z2FS 6 to WK 450 232
pressure relies (with plate ULBC 10)	USPH 4 to WK 450 398
pressure relief valves	UZPR 6 to WK 494 060

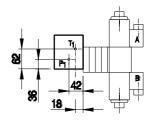
#### **APPLICATION EXAMPLES FOR 4ULRA 6**



## **OVERALL DIMENSIONS**



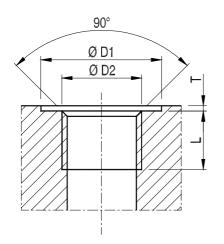




WK 450 499 -2-

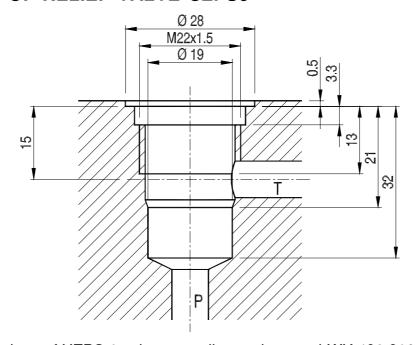
	L1	L2	L3	L4	L5	L6	L7
2 ULRA	118						
3 ULRA	173 116,5 171,5	173					
4 ULRA			228				
5 ULRA				283			
6 ULRA		171,5	220 5		338		
7 ULRA			226,5	281,5	226 E	393	
8 ULRA					336,5	391,5	448

## **DIMENSIONS OF PORTS**



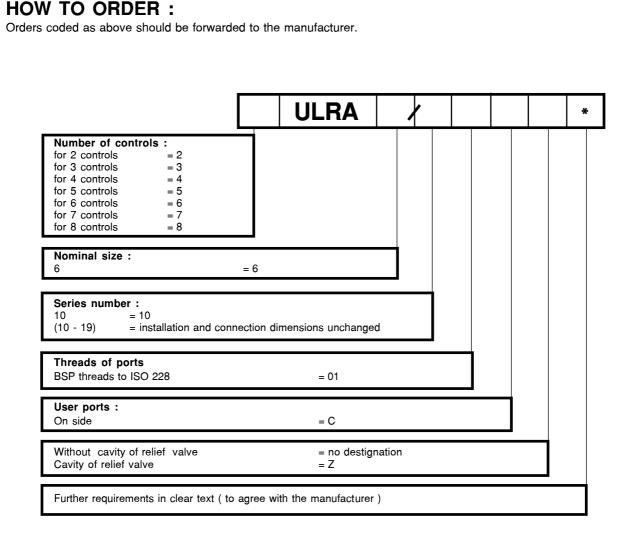
Dimensions/Port	A1 A8, B1 B8	P1, P2, T1, T2		
Ø D2	G3/8	G1/2		
L	12	14		
Ø D1	28	34		
Т	1	1		

## **DIMENSIONS OF RELIEF VALVE UZPS6**



Detailed specifications of UZPS 6 valve according to data card WK 492 860

-3- WK 450 499



Example: 2 ULRA 6 /10-01 -C



